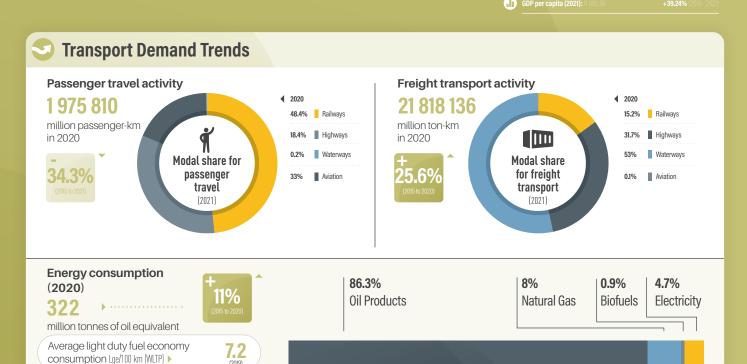
China







▶ Intermodality measures

charging facilities in ports


▶ Vehicle efficiency standards

sale, taxation)

▶ Public transit integration and expansion

Vehicle restrictions (import, age, access,

▶ Support on-shore power and electric



▶ Freight transport shifting to rail or inland

▶ General freight efficiency improvements

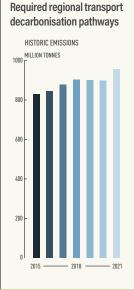
waterways

▶ General active mobility

▶ General alternative fuels

▶ General e-mobility

▶ General economic instruments





chains

▶ Railway electrification

▶ Efficient, economical.

intelligent, green, safe and

reliable urban transport



Policy Areas: Indicators and Targets



Integrated Transport Planning

National urban mobility framework (2022)	✓
Sustainable urban mobility plans (2022)	⊘
Number of sustainable urban mobility plans (2022)	1 city
Low emission zones (2022)	49 cities

🏠 Walking

National wellsing strategies (2022)	Combined with cycling in national transport
National walking strategies (2022)	strategy

Targets

▶ Improve urban transport facilities for cyclists and pedestrians, promote cycling

Cycling Cycling

National walking strategies	(2022)	Combined with walking in national transport strategy
Targets		

▶ Same as above

Cycling infrastructure in capital (2022) 3 200 km

Shared Mobility, Public Transport and Informal Transport

Bus rapid transit (2022)	672 km in 20 cities
Bus rapid transit daily passenger volume (2022)	4 375 250
Urban rail (LRT, metro, tram) (2022)	Over 5 400 km in 46 cities
Rapid Transit to Resident Ratio (2021)	14.4

Intercity Rail

Rail network (2021)	109 767 km
Rail travel activity (2021)	946 499 million-passenger-km
Rail freight activity (2019)	3 018 200 million ton-km
High-speed rail (2021)	31 830 km
High-speed rail travel activity (2021)	606 416 million passenger-km
National plans for passenger and freight rail expansion (2022)	•

M Target

▶ By 2035, expand overall rail network to 200,000 km; with 70,000 km of high-speed railways

Road Transport

Total road vehicles in use per 1,000 people (2020)	223.2
Average annual growth rate (from 2015 to 2020)	14.30%

420 million people Air passengers carried (2020) Air freight activity (2020): 19 264.2 million ton-km Carbon-accredited airports (2022) 6 airports X of which carbon neutral:

Shipping	
Liner shipping connectivity index (2021):	171.2
Container port traffic (2020):	2/15 103 781 TELL

Transport Energy Sources	
Biofuel blend mandate (2022)	10% Ethanol
Renewable energy (biofuels and electricity) share in transport (2020)	5.60%
Targeted % of renewable energy	Not available

Vehicle Technologies

Emission standards for LDVs (2020)	Euro 6
CO₂ emissions performance for passenger cars (2019)	135.4 gCO ₂ /km
Targeted CO ₂ emissions performance	59 gCO ₂ /km by 2025
Regulatory environment ranking on used vehicles by UNEP (2021)	Not available
Electric vehicles (2022)	11 000 000
Share of electric vehicles in car sales (2022)	29%
ICE phase-out targets:	No, only on subnational level Hainan - 2030

COVID-19

Strongest impact of COVID-19 on	(compared to pre-COVID-19 baseline)
trips to public transport	Not available
navigation request for walking	Not available
navigation request for driving	Not available
driven kilometres	Not available
Traditional transport infrastructure investment:	USD 7.01 billion
Clean transport infrastructure investment:	Not available

- ▶ Promoting the deployment of Intelligent Connected Vehicles
- ▶ Green Vehicle Investment
- ▶ Construction of rural transportation infrastructure
- Logistics industry support
- ▶ High-speed rail spending

This fact sheet is part of the SLOCAT Transport, Climate and Sustainability Global Status Report 3rd Edition. Information shown in this country fact sheet is based on desk research and might not be complete or not show the most recent status. The data has been collected to the best knowledge and availability. If no information was able to be retrieved, then 'Not available' is being indicated. The content does not represent the opinion of the SLOCAT Partnership on information, please visit tcc-gsr.com

List of acronyms

GDP Gross-domestic product

HDV Heavy-duly vehicle

ICE Internal combustion engine

LDV Light-ad Itransit

NDC Nationally determined contribution

TEU Twenty-foot Equivalent Unit

UNEP United Nations Environment Programme

UNFCCC United Nations Environment Programme

UNFCCC VNR

Voluntary national review of the Sustainable Developiment

Goals Goals Worldwide harmonised light vehicles test procedure

